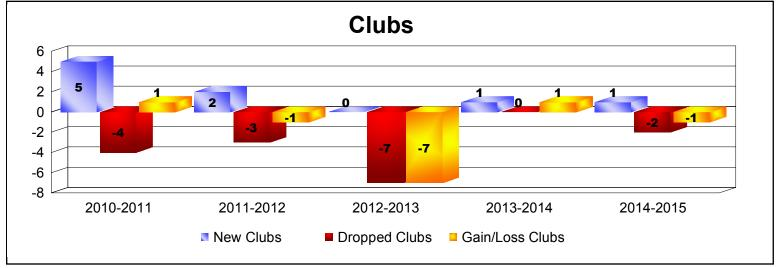
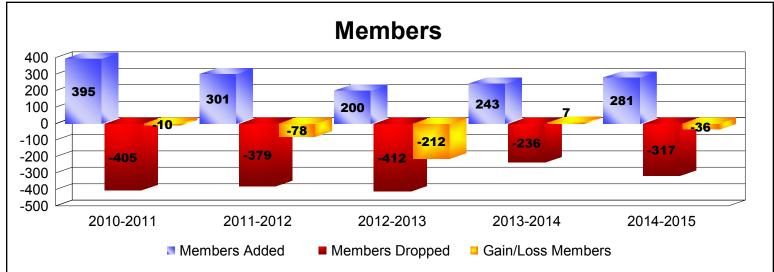
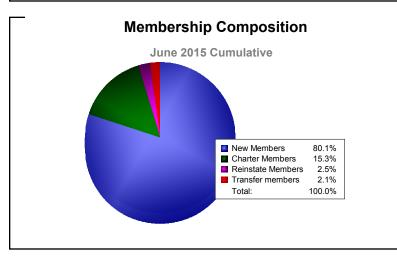
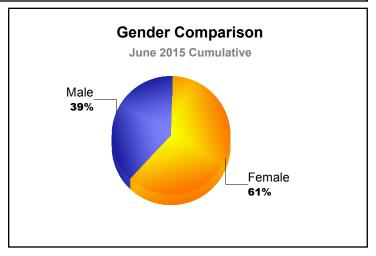
District 20 K1 As of June 2015 Cumulative

Year	New Clubs	Dropped Clubs	Gain/ Loss Clubs	New Members	Charter Members	Reinstate Members	Transfer Members	Total Member Added	Total Members Dropped	Gain/ Loss Members
2010-2011	5	-4	1	182	181	26	6	395	-405	-10
2011-2012	2	-3	-1	236	50	14	1	301	-379	-78
2012-2013	0	-7	-7	160	8	23	9	200	-412	-212
2013-2014	1	0	1	200	31	9	3	243	-236	7
2014-2015	1	-2	-1	225	43	7	6	281	-317	-36
Average	2	-3	-1	201	63	16	5	284	-350	-66









MBR0065 Page 1 of 1 7/23/2015 9:07:45AM